Arro

RD 450/3 / RD-650/3 / RD-750/3 THE NEO-CLASSIC 450, 650 & 750

RD-450/3 THE NEO-CLASSIC 450 **RD-650/3** THE NEO-CLASSIC 650 **RD-750/3** THE NEO-CLASSIC 750



THE NEO-CLASSIC 450

RADIATOR DIMENSIONS	
Leg section height:	450 mm
Middle section height:	386 mm
Section length	60 mm
Radiator depth:	120 mm

INLET & EXIT

Bottom inlet to floor: 105 mm

Top inlet to floor: 405 mm

Pipe centres to skirting board: 60 mm

HEAT OUTPUT PER SECTION

Delta Δ T 50°C: 48 Watts / 164 BTUs Delta Δ T 60°C: 60 Watts / 207 BTUs

RADIATOR WEIGHT

Empty weight per leg section: 3.5 KG
Empty weight per middle section: 3.1 KG
Filled weight per leg section: 4.0 KG
Filled weight per middle section: 3.6 KG

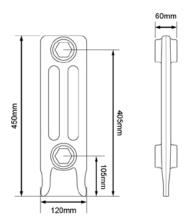
INTERNAL VOLUME

Leg section 0.5 L

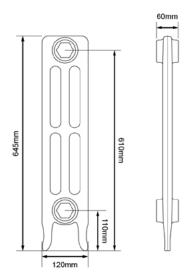
Middle section 0.5 L

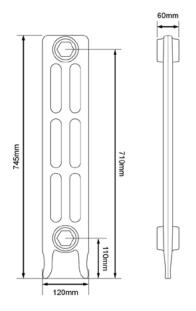
Terms & Conditions

It is the policy of Arroll Limited to allow a 4% +/- tolerance on all measurements and sizes provided. It is not recommended that plumbers fit pipe centres prior to the arrival & inspection of the radiator. Warranty is subject to the instillation of the radiator in accordance to the fitting instruction supplied. The Arroll name including its trademark is registered property of Arroll Limited, Belfast.



^{*}All measurements and sizes are approximate.





THE NEO-CLASSIC 650

RADIATOR DIMENSIONS	
Leg section height:	645 mm
Middle section height:	575 mm
Section length	60 mm
Radiator depth:	120 mm
INLET & EXIT	
Dattaus inlatta flaam	110 0000

Bottom inlet to floor:	110 mm
Top inlet to floor:	610 mm
Pipe centres to skirting board:	60 mm

HEAT OUTPUT PER SECTION

RADIATOR WEIGHT

Delta ∆T 50°C:	73 Watts / 249 BTUs
Delta ΔT 60°C:	92 Watts / 314 BTUs

Empty weight per leg section:	4.7 KG
Empty weight per middle section:	4.4 KG
Filled weight per leg section:	5.6 KG
Filled weight per middle section:	5.3 KG
INTERNAL VOLUME	
Leg section	0.9 L

^{*}All measurements and sizes are approximate.

Terms & Conditions

Middle section

It is the policy of Arroll Limited to allow a 4% +/- tolerance on all measurements and sizes provided. It is not recommended that plumbers fit pipe centres prior to the arrival & inspection of the radiator. Warranty is subject to the instillation of the radiator in accordance to the fitting instruction supplied. The Arroll name including its trademark is registered property of Arroll Limited, Belfast.

0.9 L

THE NEO-CLASSIC 750

RADIATOR DIMENSIONS	
Leg section height:	745 mm
Middle section height:	675 mm
Section length	60 mm
Radiator depth:	120 mm
INLET & EXIT	
Bottom inlet to floor:	110 mm
Top inlet to floor:	710 mm
Pipe centres to skirting board:	60 mm
HEAT OUTPUT PER SECTION	

Delta ΔT 50°C:	92 Watts / 313 BTUs
Delta ΔT 60°C:	118 Watts / 402 BTUs

RADIATOR WEIGHT	
Empty weight per leg section:	5.6 KG
Empty weight per middle section:	5.0 KG
Filled weight per leg section:	6.7 KG
Filled weight per middle section:	6.1 KG
INTERNAL VOLUME	
Leg section	1.1 L
Middle section	1.1 L

^{*}All measurements and sizes are approximate.